Telescopic Boom Lifts CE, UKCA

enie® SX™-105 XC™ & SX-125 XC

Specifications

Models	SX-105 XC		SX-125 XC	
Measurements	US	Metric	US	Metric
Working height max. ⁽¹⁾	111 ft	34.00 m	131 ft	40.10 m
Platform height max.	105 ft	32.00 m	125 ft	38.10 m
Horizontal reach max.	80 ft	24.38 m	80 ft	24.38 m
Below ground reach	8 ft 10 in	2.69 m	8 ft 10 in	2.69 m
Platform length (8 ft/6 ft)	3 ft/2 ft 6 in	0.91 m/0.76 m	3 ft/2 ft 6 in	0.91 m/0.76 m
B Platform width (8 ft/6 ft)	8 ft/6 ft	2.44 m/1.83 m	8 ft/6 ft	2.44 m/1.83 m
• Height - stowed	10ft	3.05 m	10ft	3.05 m
Length - stowed	46 ft 9 in	14.25 m	46 ft 9 in	14.25 m
Length - storage/transport (jib tucked under)	40 ft	12.19 m	40 ft	12.19 m
Width (axles retracted)	8 ft 2 in	2.49 m	8ft 2in	2.49 m
Width (axles extended)	12 ft 11 in	3.94 m	12ft 11 in	3.94 m
• Wheelbase	13 ft 6 in	4.11 m	13ft 6 in	4.11 m
G Ground clearance - center	15 in	0.38 m	15 in	0.38 m
Height under counterweight	3 ft 11 in	1.19 m	4ft	1.22 m

Productivity

riouucuvity				
Lift capacity max unrestricted	660 lb	300 kg	660 lb	300 kg
Lift capacity max restricted	1,000 lb	454 kg	1,000 lb	454 kg
Number of Platform Occupants (restricted/unrestricted)	3/2		3/2	
Platform rotation	160°		160°	
Jib length	5ft	1.52 m	5ft	1.52 m
Vertical jib rotation (up/down)	135°		135°	
Turntable rotation	360°		360°	
Turntable tailswing (axles retracted)	1 ft 10 in	0.56 m	1 ft 10 in	0.56 m
Turntable tailswing (axles extended)	3 ft 4 in	1.02 m	3ft 4in	1.02 m
Drive speed - stowed	3.0 mph	4.9 km/h	3.0 mph	4.9 km/h
Drive speed - raised	0.38 mph	0.6 km/h	0.38 mph	0.6 km/h
Gradeability - stowed ⁽²⁾	40 %		40 %	
Tilt sensor activation (front to back/side to side)	4.5°/3°		4.5°/3°	
Turning radius - inside/outside (axle retracted)	26 ft 4 in/	8.03 m/	26 ft 4 in/	8.03 m/
	32 ft 8 in	9.96 m	32 ft 8 in	9.96 m
Turning radius - inside/outside (axle extended)	9ft 6in/	2.90 m/	9ft 6in/	2.90 m/
	20 ft 3 in	6.17 m	20 ft 3 in	6.17 m
Tires	385/65D22.5		445D50/710	

Power

. 00.				
Power	Dies	Diesel		sel
Hydraulic tank capacity	55 gal	208 L	55 gal	208 L
Fuel tank canacity	40 nal	1511	40 nal	1511

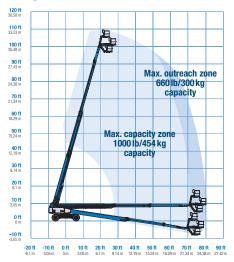
Weight(3) and Floor Loading(4)

Weight	42,549 lb	19,300 kg	45,636 lb	20,700 kg
Tire contact pressure	102 psi	700 kPa	102 psi	700 kPa
Occupied floor pressure, axles retracted/ extended	291 psf/	13,93 kPa/	324 psf/	15.52 kPa/
	184 psf	8.81 kPa	205 psf	9.81 kPa

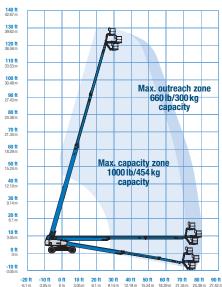
Sound and Vibration Levels

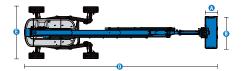
Sound Pressure level (ground workstation)	91 dBA	91 dBA
Sound Pressure level (platform workstation)	75 dBA	75 dBA
Vibrations	< 2.5 m/s ²	$< 2.5 \text{m/s}^2$

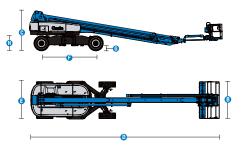
Range of motion SX-105 XC

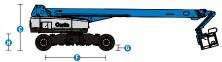


Range of motion SX-125 XC









⁽⁴⁾ Floor loading information is approximate and may vary depending on options and machine configurations. It should be used only with adequate safety factors.



⁽¹⁾ The metric equivalent of working height adds 2m to platform height. The imperial equivalent adds 6ft to

platform height.
(2) Gradeability applies to driving on slopes and may vary depending on options and machine configurations. See operator's manual for details regarding slope ratings.

(3) Weight refers to standard configuration and may vary depending on options and/or country standards.

Telescopic Boom Lifts CE, UKCA

Genie® SX™-105 XC™ & SX-125 XC

SKU: Standard Model

• SX105XC1Cl0002: SX-105 XC, Stage IIIA, 220V, 4WD

• SX105XC1CV0010: SX-105 XC, 110V, 4WD • SX105XC1CV0001: SX-105 XC, 220V, 4WD

SX105XC1CV0011: SX-105 XC, 220V, 3kW Generator, 4WD

* Build to Order

SKU: Standard Model

• SX125XC1Cl0006: SX-125 XC, Stage IIIA, 220V, 4WD

• SX125XC1CV0004: SX-125 XC, 220V, 4WD

• SX125XC1CV0003: SX-125 XC, 220V. 3kW Generator, 4WD

S Standard S+ Standard + Bt0 **Build to Order** Standard Features 0 **Options**









Xtra Capacity



Genie Genuine Accessories(1)

- Lift Tools Productivity Tools
- Lift Connect Telematics
- Tech Pro Link Handheld Device

(1) More accessories available from Genie Genuine Parts.

Product specifications are subject to change without notice or obligation. Photographs and/or drawings herein are for illustrative purposes only. Refer to the appropriate Operator's Manual for instructions on proper equipment use. Failure to follow instructions in the Operator's Manual may result in serious injury or death. The only warranty applicable to our equipment is the standard written warranty applicable to the particular product and sale and we make no other warranty, express or implied. Products and services listed may be trademarks, service marks or trade names of Terex Corporation and/or their subsidiaries in the USA and many other countries. Terex, Genie, Quality By Design, Xtra Capacity, Lift Power, Lift Guard, Lift Tools, Lift Connect and Tech Pro Link are registered trademarks of Terex Corporation or its subsidiaries.





Positive air shutdown system for Stage V only

